# Impact of stress and anxiety on dietary habits and academic performance among pharmacy students

Zana Ibraimi<sup>1</sup>, Shpend Voca<sup>2</sup>, Nexhibe Nuhii<sup>3</sup>, Ardiana Murtezani<sup>4,5\*</sup>

<sup>1</sup>Department of Pharmacy, Faculty of Medicine, University of Prishtina, Prishtina, Kosova; <sup>2</sup>Faculty of Psychology, AAB College, Prishtina, Kosova; <sup>3</sup>Department of Pharmacy, Faculty of Medicine, State University of Tetovo, Tetovo, North Macedonia; <sup>4</sup>Department of Physical Medicine and Rehabilitation, Faculty of Medicine, University of Prishtina, Prishtina, Kosova; <sup>5</sup>Physical Medicine and Rehabilitation Clinic, University Clinical Center of Kosova, Prishtina Kosova

Abstract. Background and aim: Most students experience stress and anxiety during their studies. The rigorous academic schedule of coursework and exams, financial challenges, family problems, may increase the stress and anxiety even more, resulting in poor academic performance. The purpose of this study was to examine levels of stress and anxiety among students during the exam period and to analyze whether they consume more (or not) food under stress, the types of food they consume under stress, types of stressors and coping strategies, and also the impact of stress on academic performance. Methods: A cross-sectional study was conducted from June to July 2024, in a random sample of 165 undergraduate pharmacy students of the University of Prishtina. A self-administered questionnaire was employed with the sociodemographic data, anthropometric and medical data, items regarding their stress and anxiety level, and dietary habits under stress and anxiety. Results: About 83% of students were female and 17% were male. The mean age of students was 22 years. Most of them (61.8%) reported that they have entered more than 3 exams in the last month, 33% entered 1-3 exams, and 8 students did not enter any exam. The average grade of the students up to the time the questionnaire was administered was 8.14 (8.13 of female students and 8.18 of male students) in a scale from 5 (failure) to 10 (excellent). Sweets were among the most frequently consumed foods, followed by salty and fast food. Conclusions: Pharmacy students reported experiencing stress and anxiety during exam time at a moderate level than normal, and during this time they practiced unhealthy eating habits. There was a negative correlation between stress/anxiety and average grade and a positive correlation between stress/anxiety and sweets, salty foods, and fast food. Stress/anxiety were negatively correlated with body weight.

**Key words:** stress, anxiety, pharmacy students, dietary habits, academic performance, emotional eating, eating behavior, stress-induced eating, student health

## Introduction

In recent years, stress and anxiety among medical students has been studied widely due to its negative effect on mental and physical health. Most students experience stress and anxiety through their years of college, especially during the transition from adolescence to adulthood, and especially, if they live away from their families (1). The heavy academic load affects the increase of stress and anxiety even more. It has been reported that pharmacy students seem to experience stress and anxiety more than students of other professions (2). Stress is defined as our body's non-specific response to pressure and can be classified into three types: physical, psychosocial and metabolic. Stress often arises when we encounter something new or when we feel that we're losing control over a situation. It has been observed that psychosocial stressors have more impact on students loaded with the rigorous academic schedule of coursework and exams (3, 4). Other stressors for university students can relate to financial challenges, family problems, negative relationships, known as bad stress which is detrimental to body and often impedes performance (5, 6). In these situations, stress and anxiety have a negative effect on mental health of students, resulting in diminished quality of life, and poor academic performance (7). To overcome this situation, students very often undertake some coping strategies, which in many times may not be useful (8). They usually resort to unhealthy eating habits and maintain an improper lifestyle, including alcohol and tobacco use, difficulties with sleep and physical inactivity, which may increase the risk of many ill effects on the well-being of these students and can even be a significant factor in weight gain or weight loss (9, 10). Additionally, high levels of academic stress from exams and faculty obligations have not only been associated with changes in appetite, difficulty sleeping, and poorer academic performance, but have been observed to lead to chronic anxiety and depression (11, 12). Researchers have mentioned that stress reduces hunger, but increases external signals related to food and this affects people in general to eat more in stressful situations (12, 13). Besides the increased food consumption, stressed students also eat more snacks and foods rich in fat and sugar, which may lead to weight gain and obesity, and which can also affect attention in school and learning (14-16). Based on the abovementioned research, the purpose of this study was to examine the levels of stress and anxiety among students during the exam period and to analyze whether they consume more (or not) food under stress/anxiety, the types of food they consume under stress/anxiety, types of stressors and coping strategies, and also the impact of stress/anxiety on academic performance.

## Materials and Methods

### Study design

This is a cross-sectional study where data was collected during a four-week time period, between June and July of 2024, at the University of Prishtina, which is the largest public university in Kosova.

### Participants

The participants were undergraduate students studying at the University of Prishtina, Faculty of Pharmacy. First, they were informed about the aim of the study and informed that they could withdraw or refuse to participate without any negative consequences. After agreeing to participate in the study, they filled out a self-report questionnaire about their stress and anxiety levels during the examination period and their eating habits during that period. Items about stress and anxiety were adapted from the DASS 21 questionnaire. The answer options for the stress and anxiety questions were the same as in the DASS 21 questionnaire (17). It has been translated into Albanian language for better understanding by students. Questions about food choices under stress were modified from various published studies in this field (18-20). In the end, before sharing the questionnaire, it was corroborated by all the authors of this study. A random sample of 165 Pharmacy students (both female and male), aged approximately 18-26, finished the questionnaire and engaged in the survey, which included questions about stress and anxiety level, types of food they consume under stress, types of stressors and coping strategies, year of study, the number of exams entered during last month, and academic performance by the average grade achieved so far. To gain comprehensive results, students from all five academic years, from first to the fifth year, were involved in the study. The five-year Pharmacy course at the University of Prishtina has a total estimated number of 220 to 230 students. About 70% of these students participated in the study, on a fully voluntarily basis.

# Data collection

The survey was set up in an online format and pre-set for self-administration so pharmacy students could easily view the questions and voluntarily respond over a four-week period between June and July 2024. All data gathered were in an anonymous form, which means grouped only. The purpose of the survey and the handling of their responses were clearly explained to the students, who were informed that all responses would be treated confidentially.

### Research instruments

The questionnaire consisted of 35 questions aimed at academic stress and anxiety, as well as the eating habits throughout the period of interest and the average grade obtained up to date. The questionnaire was designed with four distinct categories. The first category included a question regarding gender, age, weight, height, home address, socio-economic status, sleeping hours, and smoking habit. The following section gathered information on the academic year, the average grade obtained so far, and the number of exams entered during last month. In the third section, there were questions about stress and anxiety adopted from the DASS 21 questionnaire (17). The fourth part contains questions about the types of food that students consume under stress, frequency of consumption, and questions about types of stressors and the coping strategies to overcome this condition.

## Selection criteria

The study participation was limited to full-time undergraduate students registered at the Faculty of Pharmacy, University of Prishtina, regardless of the academic year.

#### Sociodemographic data

The sociodemographic data collected included age, gender (female/male), place of residence (urban/ rural), and economic status which was grouped into three: low (200-449 Euro), middle (450-699 Euro), and high (above 700 Euro). Moreover, data on year of study (1-5) and average grade achieved until now (6-10) were also included.

#### Anthropometric and medical data

Anthropometric and medical data that were collected included weight, height, and body mass index (BMI). BMI, weight, and height data were compared using the World Health Organization (WHO) standards for the European population (21).

#### Academic stress and anxiety data

In total, there were 7 questions about stress and 7 questions about anxiety. Based on these questions, we analyzed the levels of stress and anxiety experienced by students during the exam period in the months of June-July, which is one of the biggest exam periods in the University of Prishtina and as such a very stressful period for all students. There were four response options scored as 0, 1, 2 and 3. 0 means it didn't apply to me at all, 1 means applied to me to some extent (several times), 2 means applied to me to a considerable degree (a good part of the time), and 3 means applies to me a lot (most of the time) (17). The question about the number of exams entered during last month is also related to the stress and anxiety of students during the exam period. Responses were scored as none, 1-3, more than 3, where the more exams mean a higher level of stress and anxiety. In the question about the types of stressors which means the reasons that make students feel stressed and anxious, the answer options were exams, academic assignments and projects, practical/laboratory work, caseload, other. The last option "other" can mean family or financial problems, and/or problems in love or social relationships. A comparison in data was bound by prescriptions of the American Academy of Sleep Medicine and prescription from the Sleep Research Society. Adults need 7 to 9 hours every night to help maintain proper body and mind health. Sleeping more than 7 hours nightly can risk increased sleeping problems, resulting in possibly serious health consequences, beginning with irritability and mood swings, weakening of the immune system, and an impaired ability to handle stress. Conversely, sleeping more than 9 hours per night may negatively affect mental and heart health, potentially leading to chronic diseases (22).

#### Dietary habits data

Dietary habits data included information regarding the amount of food consumption under stress and anxiety compared to normal. The answers were as less than usual, same as usual, more than usual, where both the answers as "less and more" mean that the students were stressed and anxious.

Responses about types of food more consumed during stress and anxiety were as sweets (chocolate, ice cream, bonbons, etc.), fast food (fries, hamburgers, pizza, pasta, etc.), salty food (chips, snacks, nuts, etc.), healthy food (fruits, vegetables, meat, dairy products, etc.), alcohol, pastries, while responses to the question about frequency of consumption of these foods in the last month were as never, 1-4 times a month, several times a week, every day, several times a day, where less consumption means healthier dietary practices. As a coping strategy beside consuming food, students were asked about who they can talk to more freely when they are stressed and anxious, where the answer options were colleagues, friends, family, boyfriend/ girlfriend, other. The response "other" here means a psychotherapist, a teacher, or any other person more distant.

#### Statistical analysis

We employed descriptive, correlational, factor, and mediation analyses to analyze our data. A mean  $\pm$  standard deviation (SD) is used to summarize continuous variables, while a frequency (n) and percentage (%) is used to summarize categorical variables. The Pearson correlation test is used to analyze the correlation between continuous variables, and mediation analysis is used to evaluate the association between independent variables, stress and anxiety, and the dependent variable, body weight. Statistical analyses were performed using SPSS version 21 software and PROCESS Macro.

# Ethical clearance

The study protocol received approval from the Ethics Committee of the Faculty of Medicine at the University of Prishtina "Hasan Prishtina" and adheres fully to the Helsinki Declaration's guidelines on research involving human participants.

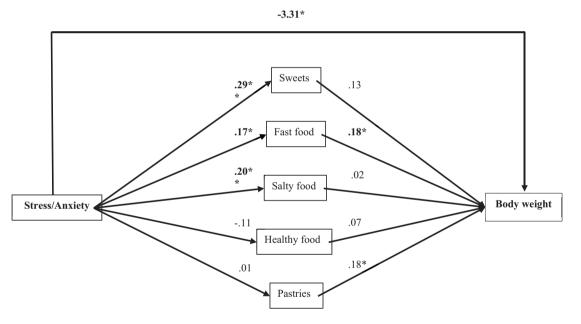
# Results

From 165 participants of this study, 137 or about 83% were female, while 28 or about 17% were male. The mean age of the participants was 22 years. Most of the students, about 73%, were living in urban areas and about 62% had a middle economic status. The average BMI of female students was 22.65, which is within normal limits of ideal weight, while the average BMI of male students was 25.2, which is at the beginning of the overweight limit. Most of the students 37%, who participated in this study were in the fifth year of studies, 24% were in the fourth year, 29% were in the third year, 7% were in the second year and 3% were in the first year, and the average grade of the students was 8.14 (8.13 of female students and 8.18 of male students). Students declared that they slept an average of 6.71 hours a day. Around 82% of students declared that they do not smoke, while about 17.6% do smoke. In the last month, 62% of the students entered more than 3 exams, 33% have entered 1-3 exams, while only 8 students did not enter any exams. We first applied factor analysis to understand whether anxiety and stress constitute two different scales. The results of this analysis showed that almost all items loaded on the first factor, ranging from .38 (the item 'I was aware of my dry mouth') to .83 (the item 'I felt close to panic'). With the exception of the item 'I was aware of dry mouth' which, although it had a better loading on factor 2 with a value of .84, all other items had a better value on factor 1. The correlation coefficient between anxiety and stress was .83, a value which indicates that anxiety and stress measures should be merged and not be considered as two different instruments. Based on these we created a single 'anxiety and stress' instrument and applied it in the correlational analyses. Mean scores indicate that our sample showed normal and moderate levels of stress and anxiety (Table 1, Figure 1 and Figure 2). Sweets (chocolate, ice cream, candy, etc.) were among the most frequently consumed foods, followed by salty foods (chips, snacks, etc.), fast foods, pastries and healthy foods (fruits, vegetables, etc.; Table 2). Students also reported that they either eat less than usual or more than usual when they are

	1	2	3	4	5	6	7	8
1. Stress/Anxiety	-							
2. Sweets	.29***	-						
3. Fast food	.17*	.35***	-					
4. Salty food	.20*	.25***	.25***	-				
5. Healthy food	11	.09	23**	10	-			
6. Pastries	.01	.27**	.21*	.07	.13	-		
7. Weight	17*	04	.14	.01	06	.20**	-	
8. Average grade	32**	13	07	05	.02	14	.13	-
М	1.45	3.39	2.96	3.02	3.07	2.61	66.56	8.14
DS	.63	1.05	.84	.86	.91	.91	13.01	.69

Table 1. Correlations between the main variables in the study

\*p < .05, \*\*p < .01, \*\*\*p < .001.



**Figure 1.** The prevalence of the relationship between stress/anxiety, food types, and body weight. Standardized regression coefficients are reported. \*p<.05, \*\*p<.01.

in stress or in anxiety (Figure 3). The types of stressors that made students experience more stress and anxiety were exams followed by the caseload (Figure 4). While in order to overcome this situation, apart from food consumption, as a coping strategy they also preferred to talk with friends more, then with family and boyfriend/girlfriend (Figure 5). The correlation table shows that there is a negative correlation between stress/anxiety and average grade and a positive correlation between stress/anxiety and sweets, salty foods, and fast food. Stress/anxiety is negatively correlated with body weight. These results indicate that participants experiencing more stress/ anxiety report lower average grades, more consumption

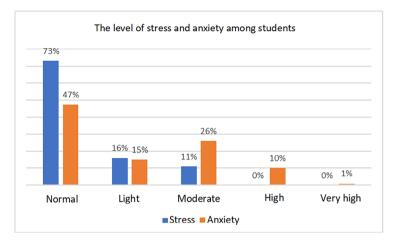


Figure 2. The prevalence of stress and anxiety (%).

TT 11 0		CC	1	1	1	. 1/ •
Table 2.	Type	01 10	DC	consumed	when	stressed/anxious

What foods do you eat most when you are stressed and anxious?	Never	1-4 times a month	Several times a week	Every day	Several times a day
Sweets (chocolate, ice cream, candy, etc.)	5(3.0)	29(17.6)	54(32.7)	51(30.9)	26(15.8)
Fast food (fries, hamburger, pizza, pasta, etc.)	5(3.0)	40(24.2)	83(50.3)	31(18.8)	6(3.6)
Salty food (chips, snacks, nuts, etc.)	7(4.2)	34(20.6)	75(45.5)	46(27.9)	3(1.8)
Healthy food (fruits, vegetables, meat, dairy products, etc.)	8(4.8)	30(18.2)	79(47.9)	39(23.6)	9(5.5)
Alcohol	137(83.0)	21(12.7)	7(4.2)	0(0.0)	0(0.0)
Pastries	16(9.7)	62(37.6)	60(36.4)	24(14.5)	3(1.8)

of sweets, salty foods, and fast foods. Surprisingly, participants who reported more anxiety/stress also reported less body weight. There is a positive correlation between pastries and body weight, meaning that the more pastries they consume, the more weight they report. Although average grade was correlated only to stress/anxiety and not correlated with other variables, our sample most commonly reported consuming less food than usual (43%), and more food than usual (42%) at the exams time (Table 2). Therefore, understanding their diet and weight can help us better understand their anxiety/stress driven behaviors around exams time. To better understand the relationship between stress/anxiety, food types, and body weight, we performed mediation analysis. In other words, we tested whether students who experience anxiety/stress are more inclined to consume fast food which can have an impact on increasing body weight. As can be seen from Figure 1, there is a direct and negative correlation between stress/anxiety and body weight, similar to the correlation coefficient. This indicates that students who experience anxiety/stress around exam time may have decreased body weight. However, this effect seems to be hindered by their diet, since there is a significant association between stress/anxiety and sweets and salty foods. These, in turn, however, do not relate significantly to body weight, which suggests that there is no indirect effect of stress/anxiety on body weight

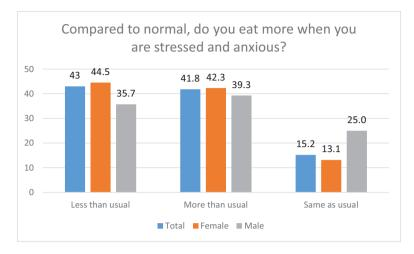


Figure 3. The prevalence of consuming food when stressed/anxious compared to normal (%).

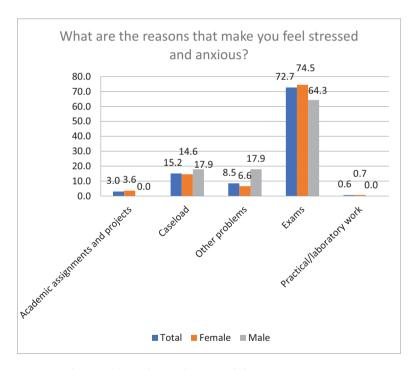


Figure 4. The prevalence of type of stressors (%).

through different foods. The lack of indirect effect, however, is likely due to the small sample size.

#### Discussions

In this study, we aimed to assess the levels of stress and anxiety of pharmacy students during the exam period, and to identify whether they consume more food when stressed/anxious, types of food, types of stressors and coping strategies, as well as to analyze the impact of stress/anxiety on academic performance through their average grade achieved so far. We found that stress was at a normal to moderate level, while anxiety was always higher than stress (1, 4, 12). According to gender, we found out that female students

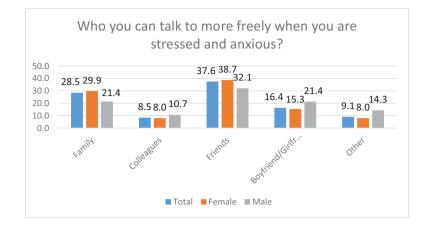


Figure 5. The prevalence of coping strategies (%).

were more stressed and anxious compared to male students. Our findings are similar to other findings that show that female students experience more stress compared to males (23-27), but due to the very large gender difference evident in our sample, with small number of male participants compared to female participants, this was not very significant. We evaluated the academic performance through the average grade during the most stressful period for students, the exam period, to find out if stress/anxiety affects their academic success. Our findings reveal a negative correlation between stress/anxiety and average grade. This demonstrate that students with higher levels of stress and/or anxiety tend to have lower average grade. Our results are similar to the findings of other studies too (28, 29). We are dealing with a paradox in this case, because one of the main reasons that increase stress/ anxiety are the exams themselves, while on the other hand, stress/anxiety has a negative effect on academic performance, and this makes us think that students are getting tired of extra lessons throughout the year and in the exam period they are just trying to pass them, not worrying too much about grades. Possible reasons why students do not perform well in GPA include the heavy workload of studying in college and at home and the long time they spend during the day at university. Other reasons are also the lack of suitable environments for relaxation, high prices in sports facilities, the spread of computers, smart phones, internet services that students often use to reduce stress/anxiety, but

which is also reducing their interest and time for studying (30, 31). Students who reported higher stress and anxiety also reported less hours of sleep. This finding of ours is consistent with other findings, which show that stress and anxiety are factors which affects a bad shortterm sleep (32-34). We noticed that during the stressful/ anxious period, food consumption is changing. Our findings show that students are almost divided into two groups, those who consume less food than usual in stressful/anxious periods (43%) and those who consume more than usual during these periods (42%), which in both cases indicate their irregular unhealthy habits. Similar to our findings, some studies have shown that students in stressful/anxious phases have consumed less food than usual, while some other studies, on the contrary, have shown that during this period students have consumed more food than usual (20, 26, 35, 36). Rigorous academic schedule, course load and exams can lead to poor dietary choices and irregular eating habits among students (26, 37-39). Based on a study, students who experienced sadness consumed more food, while those who were anxious and angry consumed less food, and this shows how feelings and emotions can lead to changes in the amount of food consumption (40). These results are closely related to our findings that during stressful/anxious periods, pharmacy students do not adhere to healthy diets. From our results, we have found that there is a positive correlation between stress/anxiety and sweets, salty foods and fast food. The types of food that students

consumed the most were sweets, then salty foods and fast food with a high frequency from several times a week up to several times a day. Our findings are consistent with previous studies showing that students may consume more unhealthy foods in stressful/anxious periods (27, 41-43). Similar to our findings, some studies also concluded that students under stress/anxiety consumed more sweet foods (44-46). These studies even link food preference with gender, concluding that female students during stress/anxiety prefer to stay at home due to lack of energy and motivation, and to consume sweet foods and sweet snacks, compared to male students who tend more towards fast food with protein content (meat, chicken, fish) (46). Eating unhealthy food as the response to academic stress, can be explained as controlling negative emotions and feeling the relaxation of the body, by stimulating on the one hand the release of serotonin in the brain, which gives the feeling of pleasure and regulates the mood, while on the other hand, reducing negative emotions and stress (47, 48). During the stressful/anxious period, students may consume foods that they would not normally eat, especially palatable foods, regardless of the calorie content. This is due to the release of cortisol in metabolism, the stress hormone, which increases the appetite specifically for foods with a high content of carbohydrates and fats (49, 50).

The reasons that can lead to the appearance of stress/anxiety in our findings were mostly the exams, since this study was done just in period of exams. Apart from exams, other type of stressors was the heavy caseload, and academic assignments and projects, where this is in line with other studies (51-54). In our study the option "other" was explained to students as financial, family, or relationship problems, but some types of stressors could be also the high standards that students have set for themselves and/or pressure from parents to perform well in studies (55). We have found the ways in which students try to overcome this situation, as coping mechanism, apart from consuming food, and that is also talking with friends primarily as an important emotional support, then family, colleagues, and/or boyfriend/girlfriend as effective stress/anxiety reliever (56). In some students (17%), smoking was found to be used as a coping strategy. It is even interesting the connection here, how those students who smoked had

more stress/anxiety, but at the same time they also had the lowest consumption of food than usual, which shows that they try to cope with difficult moments by smoking. Similar findings are also observed in some works (56, 57). Stress and anxiety in students can lead to increases and decreases in BMI, depending on how they deal with these emotions. BMI indicate health habits, where higher or lower BMI represent poor dietary habits, and this can negatively affect mood and mental health of students. An increased BMI is often the result of emotional and irregular eating, while a decreased BMI can occur as a loss of appetite from stress/anxiety emotions (58). In our study, stressed/ anxious students during exams consumed less food than usual, and this could affect them in losing body weight, but due to the high consumption of unhealthy foods with high calories, such as sweets, salty foods, fast food and pastries, may not have led to weight loss. Some scientific research explains the link between academic stress and body weight in a very comprehensive way, demonstrating that in students with higher BMI, academic stress increases the desire to eat high-calorie fast food, which might further lead to substantial weight gain over time. The role of BMI is one of the important links that connects academic stress, unhealthy eating, and obesity. Moreover, academic stress could contribute to an unhealthy eating pattern that increases BMI and ultimately could become the main risk factor for obesity. High BMI could also increase the likelihood of stress and maintain the unhealthier behaviors, leading to a vicious cycle involving physical and mental health. From that understanding, it will help to prevent and treat obesity among students and the linked health risks (12, 15, 58, 59).

#### Strength and limitations of the study

The uniqueness and distinctiveness from all research at the Faculty of Pharmacy at Kosovo before, and anywhere in the country, lent a very big strength to this study because it was the first ever conducted among the student population. Compared to what existed before, this was indeed a landmark study in its category because of its originality, relevance and impact. And, it has the potential to deliver a lot of value and wisdom

to this field both locally and internationally. During the research and gathering of this study, we knew some limitations. The first limitation is the imbalance of the sample, as we have a much larger representation of female students compared to male ones. This is because there are more female than male students in the Faculty of Pharmacy in Kosova. The second limitation is that the research included only students from the Faculty of Pharmacy at the University of Pristina, which is a public university. Students from other universities in Kosova, both public and/or private, were not included. Consequently, the results cannot be generalized to all pharmacy students in Kosova. A larger sample size would provide a more comprehensive understanding of their stress eating habits. These are limitations that should be addressed in future studies to get more accurate results.

## Conclusions

Pharmacy students reported experiencing stress and anxiety during exam time at a normal and moderate level, and during this time they practiced unhealthy eating habits. The study has found a negative correlation between stress/anxiety and average grade and a positive correlation between stress/anxiety and sweets, salty foods, and fast food. Based on this, we can conclude that students experiencing more stress/ anxiety tend to have lower average grades, as well as more consumption of sweets, salty foods, and fast food. High consumption of these foods can have harmful effects on their overall health. Dealing with the stressed and anxious student is in itself an act of empathy, support, and practical strategies in creating a supportive academic and emotional environment, while teaching stress management techniques, promoting healthy habits such as physical activity, healthy diet, and selfcare. By implementing these strategies, we can help the stressed and anxious students to manage their emotions more effectively and achieve success academically as well.

Authors Contribution: ZI and AM were observing this research project, had full access of this study's data, in the meantime they took responsibility to show integrity for the data. Study Design: ZI, AM; Instruction on the use of instruments for the outcome measures used in this study: SV, NN; Analysis and interpretation of data: SV, AM; Manuscript preparation: ZI, NN; Statistical Analysis: SV, AM.

**Ethic Committee:** The study protocol received approval from the Ethics Committee of the Faculty of Medicine at the University of Prishtina "Hasan Prishtina" and adheres fully to the Helsinki Declaration's guidelines on research involving human participants.

**Conflict of Interest:** Each author declares that he or she has no commercial associations (e.g. consultancies, stock ownership, equity interest, patent/licensing arrangement etc.) that might pose a conflict of interest in connection with the submitted article.

**Availability of Data:** Data are available upon reasonable request from the corresponding author.

# References

- 1. Opoku-Acheampong A, Kretchy IA, Acheampong F, et al. Perceived stress and quality of life of pharmacy students in University of Ghana. BMC research notes. 2017 Dec;10: 1-7. doi: 10.1186/s13104-017-2439-6
- Assaf AM. Stress-induced immune-related diseases and health outcomes of pharmacy students: A pilot study. Saudi Pharmaceutical Journal. 2013 Jan 1;21(1):35-44. doi: 10.1016/j.jsps.2012.02.006
- Schneiderman N, Ironson G, Siegel SD. Stress and health: psychological, behavioral, and biological determinants. Annu. Rev. Clin. Psychol. 2005 Apr 27;1(1):607-28. doi: 10.1146/annurev.clinpsy.1.102803.144141
- 4. Telfer M. An Analysis of How Stress Impacts Dietary Habits in First-Year Students. Senior Theses. 2020;388. Available at: https://scholarcommons.sc.edu/senior\_theses/388
- 5. Sahler OJ, Carr JE. Coping strategies. In: Developmentalbehavioral pediatrics. WB Saunders; 2009 Jan 1. p. 491-6. doi: 10.1016/B978-1-4160-3370-7.00050-X
- 6. Bulo JG, Sanchez MG. Sources of stress among college students. CVCITC Research Journal. 2014;1(1):16-25.
- Gallagher CT, Mehta AN, Selvan R, et al. Perceived stress levels among undergraduate pharmacy students in the UK. Curr Pharm Teach Learn. 2014;6(3):437–41. doi: 10.1016 /j.cptl.2014.02.004
- Al-Dubai SAR, Al-Naggar RA, Alshagga MA, et al. Stress and coping strategies of students in a medical faculty in Malaysia. Malays J Med Sci. 2011;18:57–64.
- 9. GBD 2015 Risk Factors Collaborators. Global, regional, and national comparative risk assessment of 79 behavioural, environmental and occupational, and metabolic risks or clusters of risks, 1990–2015: a systematic analysis for the

Global Burden of Disease Study 2015. Lancet. 2016 Oct 10;388(10053):1659.

- Garett R, Liu S, Young SD. A longitudinal analysis of stress among incoming college freshmen. J Am Coll Health. 2017 Jul 4;65(5):331-8. doi: 10.1080/07448481.2017.1312413
- Nguyen-Michel ST, Unger JB, Hamilton J, Spruijt-Metz D. Associations between physical activity and perceived stress/ hassles in college students. Stress and Health: Journal of the International Society for the Investigation of Stress. 2006 Aug;22(3):179-88. doi: 10.1002/smi.1094
- Caso D, Miriam C, Rosa F, Mark C. Unhealthy eating and academic stress: The moderating effect of eating style and BMI. Healthpsychologyopen.2020Nov;7(2):2055102920975274. doi: 10.1177/2055102920975274
- Greeno CG, Wing RR. Stress-induced eating. Psychological bulletin. 1994 May;115(3):444.
- 14. Laitinen J, Ek E, Sovio U. Stress-related eating and drinking behavior and body mass index and predictors of this behavior. Preventive medicine. 2002 Jan 1;34(1):29-39. doi: 10.1006/pmed.2001.0948
- Torres SJ, Nowson CA. Relationship between stress, eating behavior, and obesity. Nutrition. 2007 Nov 1;23(11-12): 887-94. doi: 10.1016/j.nut.2007.08.008
- Bergeron N, Al-Saiegh S, Ip EJ. An analysis of California pharmacy and medical students' dietary and lifestyle practices. American journal of pharmaceutical education. 2017 Oct 1;81(8). doi: 10.5688/ajpe5956
- 17. Lovibond SH. Manual for the depression anxiety stress scales. Psychology Foundation of Australia. 1995.
- Osler M, Heitmann BL. The validity of a short food frequency questionnaire and its ability to measure changes in food intake: a longitudinal study. International journal of epidemiology. 1996 Oct 1;25(5):1023-9. doi: 10.1093/ije /25.5.1023
- Roddam AW, Spencer E, Banks E, et al. Reproducibility of a short semi-quantitative food group questionnaire and its performance in estimating nutrient intake compared with a 7-day diet diary in the Million Women Study. Public health nutrition. 2005 Apr;8(2):201-13. doi: 10.1079/PHN2004676
- Mohamed BA, Mahfouz MS, Badr MF. Food selection under stress among undergraduate students in Riyadh, Saudi Arabia. Psychology research and behavior management. 2020 Feb 28:211-21. doi: 10.2147/PRBM.S236953
- Weir CB, Jan A. BMI Classification Percentile and Cut Off Points. In: StatPearls. StatPearls Publishing, Treasure Island (FL); 2023. PMID: 31082114.
- 22. Consensus Conference Panel: Watson NF, Badr MS, Belenky G, et al. Joint consensus statement of the American Academy of Sleep Medicine and Sleep Research Society on the recommended amount of sleep for a healthy adult: methodology and discussion. Journal of Clinical Sleep Medicine. 2015 Aug 15;11(8):931-52.
- Gupchup GV, Borrego ME, Konduri N. The impact of student life stress on health related quality of life among doctor of pharmacy students. College Student Journal. 2004 Jun 1;38(2):292-302.

- 24. Dutta AP, Pyles MA, Miederhoff P. Measuring and understanding stress in pharmacy students. In: Landow MV, editor. Stress and mental health of college students. New York: Nova Science Publishers; 2006. p. 1–28.
- 25. Kretchy IA, Afrane BA, Debrah AB, Gagblezu-Alomatu D. Pharmacy education: global and Ghanaian perspectives. In: Sackeyfio AC, Nyarko AK, Amoateng P, editors. Development and use of quality medicines in Ghana. Tema: Digibooks; 2014. p. 89–96.
- 26. Oliver G, Wardle J. Perceived effects of stress on food choice. Physiology & behavior. 1999 May 1;66(3):511-5. doi: 10.1016/S0031-9384(98)00322-9
- 27. Pinto KD, Casiraghi B, Aragão JC. Anxiety and food behavior in nutrition students. Research, Society and Development. 2022 Feb 12;11(3):e5711326325-. doi: 10.33448 /rsd-v11i3.26325
- Moore DA, Truscott ML, Clair LS, Klingborg DJ. Effects of a veterinary student leadership program on measures of stress and academic performance. Journal of veterinary medical education. 2007 Apr;34(2):112-21. doi: 10.3138/jvme.34 .2.112
- 29. Strand EB, Zaparanick TL, Brace JJ. Quality of life and stress factors for veterinary medical students. Journal of veterinary medical education. 2005 Jun;32(2):182-92. doi: 10.3138/jvme.32.2.182
- 30. Von Bothmer MI, Fridlund B. Gender differences in health habits and in motivation for a healthy lifestyle among Swedish university students. Nursing & health sciences. 2005;7(2):107-18. doi: 10.1111/j.1442-2018.2005.00227.x
- 31. Can G, Ozdilli K, Erol O, et al. Comparison of the health-promoting lifestyles of nursing and non-nursing students in Istanbul, Turkey. Nursing & Health Sciences. 2008;10(4):273-80.doi:10.1111/j.1442-2018.2008.00405.x
- 32. Gillen-O'Neel C, Huynh VW, Fuligni AJ. To study or to sleep? The academic costs of extra studying at the expense of sleep. Child Dev. 2013;84(1):133–42. doi: 10.1111 /j.1467-8624.2012.01834.x
- Lee YJ, Cho SJ, Cho HI, et al. Insufficient sleep and suicidality in adolescents. Sleep. 2012;35(4):455–60. doi: 10.5665 /sleep.1722
- 34. Qian X, Yarnal CM, Almeida DM. Does leisure time as a stress coping resource increase affective complexity? applying the dynamic model of affect (DMA). J Leis Res. 2013;45:393–414. doi: 10.18666/jlr-2013-v45-i3-3157
- 35. Weinstein SE, Shide DJ, Rolls BJ. Changes in food intake in response to stress in men and women: psychological factors. Appetite. 1997 Feb 1;28(1):7-18. doi: 10.1006 /appe.1996.0056
- 36. Kandiah J, Yake M, Jones J, Meyer M. Stress influences appetite and comfort food preferences in college women. Nutrition Research. 2006 Mar 1;26(3):118-23. doi: 10.1016 /j.nutres.2005.11.010
- Lupi S, Bagordo F, Stefanati A, et al. Assessment of lifestyle and eating habits among undergraduate students in northern Italy. Annali dell'Istituto superiore di sanità. 2015;51: 154-61.

- 38. Alakaam A, Willyard A. Eating habits and dietary acculturation effects among international college students in the United States. AIMS Public Health. 2020;7(2):228. doi: 10.3934/publichealth.2020020
- Huang L, Yoo HJ, Abe S, Yoon J. Dietary supplement use and its related factors among Chinese international and Korean college students in South Korea. Nutrition Research and Practice. 2023;17(2):341-355. doi: 10.4162/nrp.2023.17.2.341
- Meule A, Reichenberger J, Blechert J. Development and preliminary validation of the Salzburg emotional eating scale. Frontiers in psychology. 2018 Feb 6;9:88. doi: 10.3389 /fpsyg.2018.00088
- Mikolajczyk RT, El Ansari W, Maxwell AE. Food consumption frequency and perceived stress and depressive symptoms among students in three European countries. Nutrition journal. 2009 Dec;8:1-8. doi: 10.1186/1475-2891-8-31
- 42. Serlachius A, Hamer M, Wardle J. Stress and weight change in university students in the United Kingdom. Physiology & behavior. 2007 Nov 23;92(4):548-53. doi: 10.1016/j.physbeh .2007.04.032
- Zellner DA, Loaiza S, Gonzalez Z, et al. Food selection changes under stress. Physiology & behavior. 2006 Apr 15;87(4):789-93. doi: 10.1016/j.physbeh.2006.01.014
- 44. Grunberg NE, Straub RO. The role of gender and taste class in the effects of stress on eating. Health Psychology. 1992;11(2):97. doi: 10.1037/0278-6133.11.2.97
- 45. Tryon MS, Laugero KD. Stress and food intake: what's the deal with your meal. CABI Reviews. 2011 Nov 9(2011):1-3. doi: 10.1079/PAVSNNR20116034
- Wansink B, Cheney MM, Chan N. Exploring comfort food preferences across age and gender. Physiology & behavior. 2003 Sep 1;79(4-5):739-47. doi: 10.1016/S0031-9384 (03)00203-8
- Macht M, Haupt C, Ellgring H. The perceived function of eating is changed during examination stress: a field study. Eating behaviors. 2005 Feb 1;6(2):109-12. doi: 10.1016 /j.eatbeh.2004.09.001
- Macht M. How emotions affect eating: A five-way model. Appetite. 2008 Jan 1;50(1):1-1. doi: 10.1016/j.appet.2007 .07.002
- Epel E, Lapidus R, McEwen B, Brownell K. Stress may add bite to appetite in women: a laboratory study of stress-induced cortisol and eating behavior. Psychoneuroendocrinology. 2001 Jan 1;26(1):37-49. doi: 10.1016/S0306-4530(00) 00035-4
- Tempel DL, Leibowitz SF. Adrenal steroid receptors: interactions with brain neuropeptide systems in relation to nutrient intake and metabolism. Journal of neuroendocrinology. 1994 Oct;6(5):479-501. doi: 10.1111/j.1365-2826.1994.tb00611.x

- 51. Nandamuri P, Gowthami C. Sources of academic stress–A study on management students. Journal of Management and Science. 2011 Dec 1;1(2):31-42.
- 52. Harikiran A, Srinagesh J, Nagesh KS, Sajudeen N. Perceived sources of stress amongst final year dental under graduate students in a dental teaching institution at Bangalore, India: A cross-sectional study. Indian Journal of Dental Research. 2012 May 1;23(3):331-6. doi: 10.4103/0970-9290.102218
- 53. AlshaggaMA,NasirNZ,BehzadniaA,JasamaiM,Al-AbsiA, Al-Dubai SA. Perceived stress and sources of stress among pharmacy students in Malaysian public and private universities: a comparative study. Pharmacy Education. 2015 Apr 20;15.
- 54. Pfeiffer D. Academic and environmental stress among undergraduate and graduate college students: A literature review (Doctoral dissertation, University of Wisconsin– Stout), 2001. http://digital.library.wisc.edu/1793/40121
- 55. Leonard NR, Gwadz MV, Ritchie A, et al. A multi-method exploratory study of stress, coping, and substance use among high school youth in private schools. Front Psychol. 2015;6:1028. doi: 10.3389/fpsyg.2015.01028
- 56. Kristina SA, Widayanti AW, Sari IP. Investigating perceived stress among final-year pharmacy students in Indonesia. Int J Pharm Res. 2020 Apr 1;12(2):439-45. doi: 10.31838/ijpr/2020.12.02.0067
- 57. Gomathi KG, Ahmed S, Sreedharan J. Causes of stress and coping strategies adopted by undergraduate health professions students in a university in the United Arab Emirates. Sultan Qaboos University Medical Journal. 2013 Aug;13(3):437.
- Kępczyk M, Kwaśniewska O, Misiak J, et al. Chronic stress and its relationship with increased food consumption and the risk of obesity. Journal of Education, Health and Sport. 2024 Jan 20;54:116-28. doi: 10.12775/JEHS.2024.54.009.
- 59. Oliver G, Wardle J, Gibson EL. Stress and food choice: a laboratory study. Psychosomatic medicine. 2000 Nov 1; 62(6):853-65.

#### Correspondence

Received: 1 January 2025

Accepted: 13 February 2025

Ardiana Murtezani, MD, PhD.

St. "Deshmoret e Kombit" nn. 10000 Prishtina,

Republic of Kosova.

E-mail: ardiana.murtezani@uni-pr.edu

ORCID: 0000-0003-2124-1906